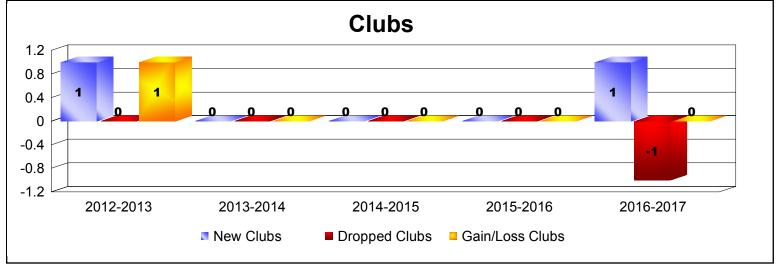
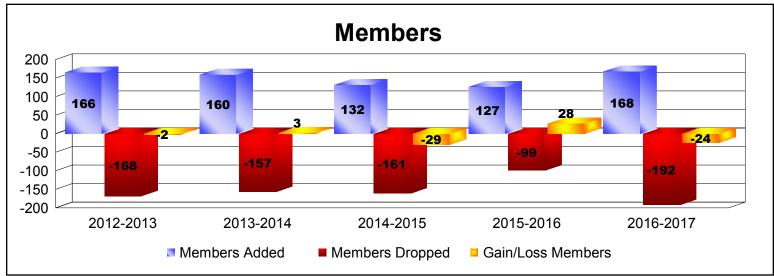
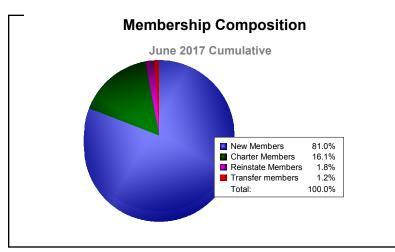
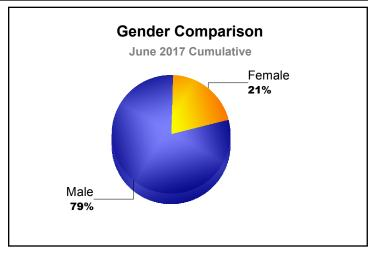
District 13 OH1 As of June 2017 Cumulative

Year	New Clubs	Dropped Clubs	Gain/ Loss Clubs	New Members	Charter Members	Reinstate Members	Transfer Members	Total Member Added	Total Members Dropped	Gain/ Loss Members
2012-2013	1	0	1	134	25	4	3	166	-168	-2
2013-2014	0	0	0	143	3	5	9	160	-157	3
2014-2015	0	0	0	123	2	2	5	132	-161	-29
2015-2016	0	0	0	111	1	5	10	127	-99	28
2016-2017	1	-1	0	136	27	3	2	168	-192	-24
Average	0	0	0	129	12	4	6	151	-155	-5









MBR0065 Page 1 of 1 7/21/2017 12:51:58PM